

# KIDS ACTIVITY PACKET


# CLASSIC PICTURE BOOKS








#### **Classic Picture Books**



























STORY AND PICTURES BY MAURICE SENDAK
















#### **Classic Rhymes and Songs**

#### Song: Five Green Speckled Frogs

This is a fun song to sing with stuffed animals and a big blanket. Toss a frog stuffed animal into the "pond/blanket" each time you sing a verse of the song. Five green and speckled frogs Sat on a speckled log Eating some most delicious bugs - yum yum! One jumped into the pool Where it was nice and cool Now there are four green speckled frogs Gulp, gulp! Four green and speckled frogs Sat on a speckled log Eating some most delicious bugs – yum yum! One jumped into the pool Where it was nice and cool Now there are three green speckled frogs Gulp, gulp!

Song: Twinkle Twinkle Little Star
Twinkle, twinkle little star
How I wonder what you are?
Up above the world so high
Like a diamond in the sky
Twinkle, twinkle little star
How I wonder what you are?

Estrellita, donde estas? Me pregunto que seras. En el cielo y en el mar, Un diamante de verdad. Estrellita, donde estas? Me pregunto que seras.

Keep counting down until there are no frogs left.
For fun, if you are singing the song with a blanket, toss the frogs into the air!



#### Song: BINGO

There was a farmer, had a dog, And Bingo was his name-o, B-I-N-G-O, B-I-N-G-O, And Bingo was his name-o.

Play a game where every time you sing the song, you take away a letter from BINGO and clap instead. So, the next round you sing would be (clap-I-N-G-O) and then (clap-clap-N-G-O) until there are only claps and no letters to sing.


You can write the word BINGO on a piece of paper and slowly cross off each letter as you sing as a visual or have your child cross off the letters.

#### Rhyme: Teddy Bear, Teddy Bear

Teddy bear, teddy bear, turn around
Teddy bear, teddy bear, touch the ground
Teddy bear, teddy bear, show your shoe
Teddy bear, teddy bear, I love you!
Teddy bear, teddy bear, climb upstairs
Teddy bear, teddy bear, brush your hair
Teddy bear, teddy bear, turn out the light
Teddy bear, teddy bear, say "Good night!"



# Book Shelf Coloring



#### Find the Same Letters


Draw a circle around all the letter K's you see.





## The Letter O

Color in the objects that start with the letter "o."




### MATCH THE LETTERS


Draw a line to match the uppercase letter to its lowercase letter.

<b>f</b> •	• <b>A</b>	k.	• M
<b>d</b> •	• <b>F</b>	<b>h</b> •	• N
<b>C</b> •	• <b>E</b>	•	• K
<b>b</b> •	• <b>D</b>	•	• 0
<b>g</b> •	• <b>G</b>	0 •	• [
f·	• <b>C</b>	j.	•
<b>a</b> •	• <b>F</b>	m·	• J
•	• B	n •	• <b>H</b>

## The Letter R

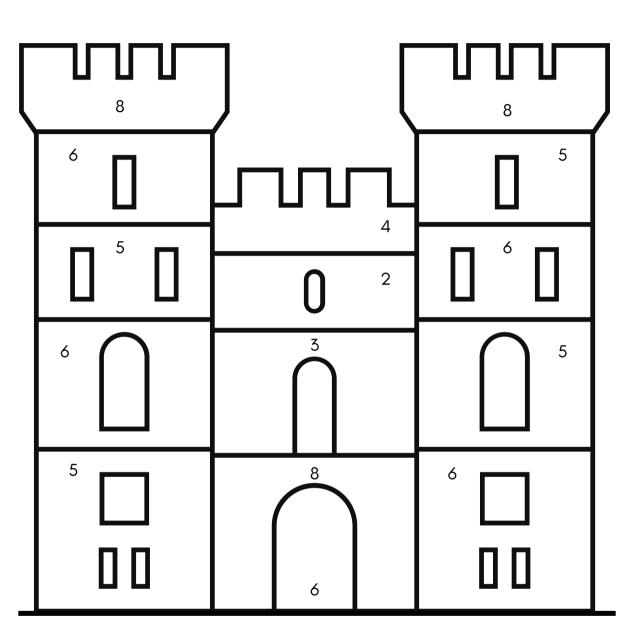
Color in the objects that start with the letter "r".





## Alphabet Coloring

#### **COLOR BY NUMBER**




$$5 = pink$$

$$8 = red$$

$$3 = blue$$

### DRAW A BOOK COVER



### Read and Circle

Listen to or read the sentences and circle the correct picture.

I see a cup.





I see a bus.





I see a rabbit.





I see a dice.





I see a flower.





I see a bird.





I see a pear.





I see a cake.





## Read and color

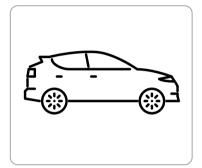
Read or listen to the sentences and color the pictures.




The bee is yellow and black.




The umbrella is pink.



I see a red car.



Her horse is brown.




I see a yellow butterfly.




The cupcake is pink and red.



The books are blue.



I see a green flower.



My dog is gray.



# I LOVE READING

