

# DECEMBER

**Activity Sheets** 














# **Books about Space**





























## Rhymes, Songs, and Projects

### If You're Going to the Moon

Tune: If You're Happy and You Know It
If you're going to the moon, wear your boots
If you're going to the moon, wear your boots
If you're going to the moon.
This is what you have to do,
If you're going to the moon, wear your boots!
Continue singing with other verses like...
Wear your helmet, wear your gloves
Act this song out and then add to the verses by asking children what else they might wear during a visit to outer space/the moon!
Credit: Mel's Desk



melissadepperfamily.net/blog/baby-storytime-moon-and-rockets/

## **Q-Tip Painting**

What you need:
Q-tips cut in half
Construction paper or
Another thicker paper
Tempera Paint or other washable
and safe paint
Try watercolor paints too!

Try watercolor paints too!

Draw some star outlines on paper or cut a star shape out of paper. Children can decorate or outline their stars with q-tips and paint.

A perfect activity to strengthen fingers and hands for writing. You can also paint a rocket ship, the moon, or something else you might find in outer space.

## Song: We're Going to the Moon


Clap your hands as you chant
Zoom, zoom, zoom,
We're going to the moon,
Zoom, zoom, zoom,
We'll be there very soon,
If you'd like to take a trip,
Climb aboard the rocket ship!
Zoom, zoom, zoom,
We're going to the moon,
Zoom, zoom, zoom,
We'll be there very soon!
Ready.....5, 4, 3, 2, 1
BLASTOFF!

Continue singing this song with some other fun verses like...

Fun, Fun, Fun - We're Going to the Sun! Far, Far, Far - We're Going to the Stars!

# MY PLANET

Design your own planet, use different colors and shapes.



Name of planet:



# SPACE I SPY




COUNT EACH OBJECT AND WRITE HOW MANY YOU SEE.





# SOLAR SYSTEM




# 

# SPACE



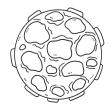
# Hidden Objects



Find the hidden objects below in the picture above.









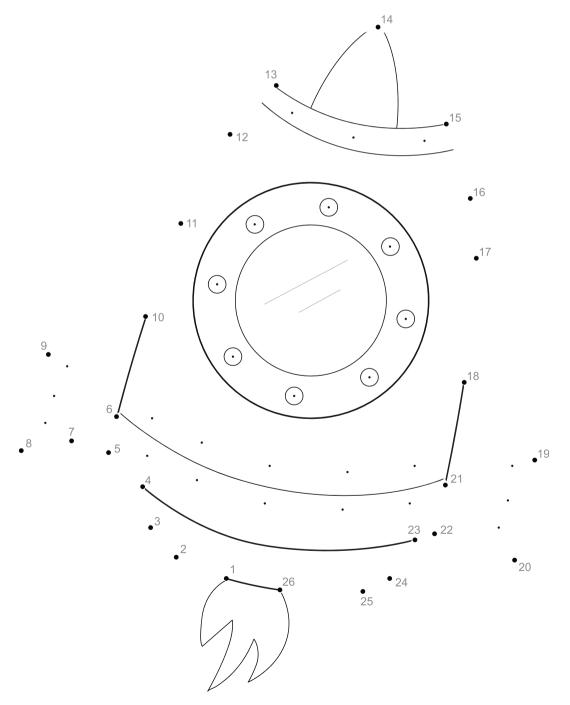




# WHAT AM I?

Astronauts use me to get to their destination, what am I? Connect the dots starting with I to find out. When finished color me.







Color the stars with 4 points yellow, those with 5 points orange.



# ATRACING STARS







## CALM YOURSELF WITH

# STAR BREATHING



Trace your finger up one side of the star, while you take a deep breath in. Hold your breath at the point and breathe out as you slide down the other side. Keep going until you've gone around the whole star.

# HAPPY NEW YEAR

COLORING

